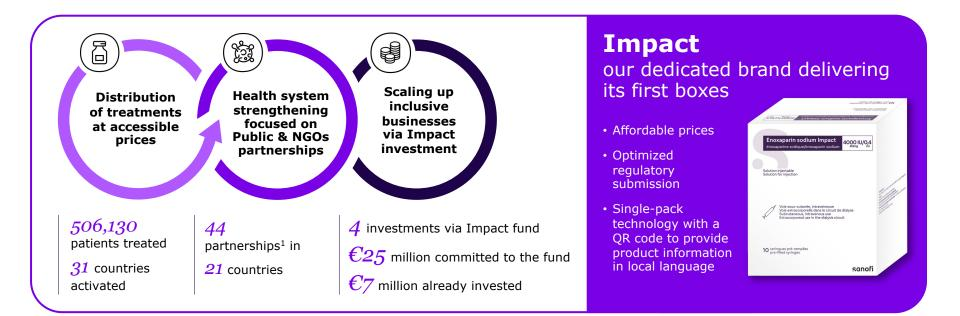
Global Health Unit: making a difference for our patients in LMICs



ESG appendices

sanofi



Sanofi ESG Q1 achievements

Affordable access

| | Ambition | Progress Q1 2024 | Q1 2023 | | |
|-------------------------|--|---|---|--|--|
| Sanofi Global Health | Reach 1.5 million NCD patients by 2026 (cumulative since 2022) and 2 million by 2030 | 57,889 patients treated in 18 countries 44 active healthcare partnerships in 21 countries 4 investments though the Impact fund | 54,396 patients treated in 19 countries 13 active healthcare partnerships in 14 countries 1 investment though the Impact fund | | |
| | | Q1 2024 | Q1 2023 | | |
| Vials donations | Donate 100,000 vials a year to treat people with rare diseases, via the Humanitarian Program launched by Sanofi Specialty Care | 1,112 patients treated 17,287 vials donated | 1,065 patients treated21,542 vials donated | | |
| | | Q1 2024 | Q4 2023 | | |
| Global access plans | Develop a Global access plan for all new products to make them available within two years after first launch | 10 Global Access plans initiated or developed covering more than 14 indications | 8 Global Access plans initiated or developed covering more than 12 indications | | |



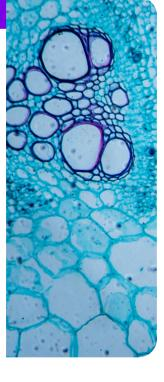
Figures presented are YTD.

3 Investor Relations

Sanofi ESG Q1 achievements

R&D for unmet needs

| | Ambition | Progress FY 2023 | FY 2022 | | |
|--|---|--|---|--|--|
| Sleeping sickness | Develop and supply innovative treatments to support the elimination of sleeping sickness by 2030 | Data updated annually, next update in Q2 2024 | 1.5 million patients tested837 patients treated | | |
| | | Q1 2024 | Q1 2023 | | |
| Polio | Provide inactivated polio vaccines (IPV) to UNICEF for GAVI countries to support polio eradication efforts | 9.4 million IPV doses supplied to UNICEF for GAVI countries | 7 million IPV doses supplied to UNICEF for GAVI countries | | |
| | | Q1 2024 | Q4 2023 | | |
| Pediatric cancer treatment development | Develop innovative treatments to eliminate cancer death in children | 3 assets undergoing pre-clinical assessment 1 asset in clinical study | 3 assets undergoing pre-clinical assessment First pediatric patient dosed with 1 clinical asset (less than 2 years after the 1st adult patient was dosed with this compound) | | |



Figures presented are YTD.

Sanofi ESG Q1 achievements

Planet Care

| | Ambition | Progress Q1 2024 | Q4 2023 38% GHG reduction vs. 2019 | | |
|---|---|---|---|--|--|
| Climate change - carbon footprint CO ₂ emissions | 55% reduction in scope 1&2 greenhouse gas emissions (CO_2 equivalent) by 2030 (cumulative vs. 2019 baseline) to contribute to carbon neutrality by 2030 and net zero emissions by 2045 (all scopes) | 42% GHG reduction vs. 2019 | | | |
| Renewable electricity100% of renewable electricity in all our sites by 2030 | | 84% | 79% | | |
| Eco-car fleet | 100% eco-car fleet in 2030 | 44% eco-car fleet | 43% eco-car fleet | | |
| Blister free syringe vaccines | 100% blister free syringe vaccines blister packs by 2027 | Data updated annually, next update in Q4 2024 | 39% blister free syringe vaccines | | |
| Eco-design All new products to be eco-designed by 2025 | | 13 LCAs completed & 5 in progress (new and marketed products) | 13 LCAs completed &2 in progress (new and marketed products) | | |

Figures presented are YTD.

5 Investor Relations

Sanofi ESG Q1 achievements

In and beyond the workplace

| | Ambition | Progress Q1 2024 | Q4 2023 | | |
|---|--|--|--|--|--|
| Global Gender balance | Ambition of 50% of women in senior leadership roles by 2025 | 45% | 44% | | |
| | Ambition of 40% of women in executive roles by 2025 | 41% | 40% | | |
| Engagement with communities Engage socially and economically with all communities where we operate | | Next update in Q2 2024 | 12,240 volunteers 75,376 hours | | |
| From Leaders to Citizens | 100% of Sanofi leaders have CSR in their development path | 70% of the leaders have completed the eLearning phase | 71% of the leaders have completed the eLearning phase | | |
| | | 30% of the leaders have completed the full program | 30% of the leaders have completed the full program | | |

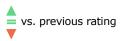


Figures presented are YTD.

Sanofi ESG ratings

Rating agencies

| MSCI 🛞 | sustainalytics | Dow Jones. Sustainability Indexes | WDD: Voutiese Dictionare initiative | CDP | ISS-oekom▶ | FTSE4Good | access to medicine Index | vigeœiris |
|----------------------------|---|---|---|--|---|--|--------------------------------|--|
| SCORE | | | | | | | | |
| A | 21.2 Medium risk | 79/100 | 87/100 | Climate Change: A- Water: A- | В | 4.5/5 | 3.47/5 | 65/100 |
| — A | 2 1.5 | A 78/100 | New | — A/A- | — В | 4.3/5 | = 3.47/5 | 64/100 |
| Score stable since 2021 | 21st among 447 pharmaceutical companies | Percentile of 99 within 348 scored companies in the industry | Disclosure score of 87/100 vs. a 67/100 average for the healthcare sector 2023 WDI Awards Special mention for Workforce Action | Score decreased due to non climate related legacy controversies | 1 st decile of the 476 companies in the industry | With very high rating across the 3 pillars ESG | Top 10 company | 1 st pharmaceutical company out of 57 Score improving since 2018 |



Scores assigned by the rating agencies are not equivalent.

7 Investor Relations